

simply beautiful floors

Karndean International Ltd Crab Apple Way, Vale Park, Evesham Worcestershire WR11 1GP

Consumer Enquiries: 01386 820100 Trade Sales: 01386 820200 Fax: 01386 761249

e-mail: info@karndean.co.uk www.karndean.co.uk















Samples swatches have been cut from an overall design, therefore decoration and shade may vary. The random nature of wood and other natural materials, from which our designs are taken, means that significant colour and design variation is normal and indeed enhances the natural look of Karndean products. We strongly advise that before ordering material, you see a physical sample of your chosen products.

Whilst every care has been taken in the printing of this brochure, the

The policy of the company is one of continuous development and improvement. We reserve the right to add or delete products from the range or to change patterns and/or textures without prior notification.

colours shown are only as accurate as the printing process will allow. Calls may be recorded for training purposes. Karndean International owns copyright and protection on all designs. Front Cover: Art Select Woods APO2 Auburn Oak Back Cover:
Knight-Tile Slate T102 Ramsey with KP40 3mm Design Strip and Windsor Border September 2010 — Issue 26





# contents

- 4 Why Karndean?
- **6** Transferable Purchase Guarantee
- 8 Designing your floor
- 10 Focus on kitchens
- **12** Focus on bathrooms
- **14** Focus on conservatories
- 16 Focus on hallways
- 18 Focus on easy living
- 20 Focus on bedrooms
- 21 Introduction to the ranges
- 22 Art Select Stones Island Limestone Collection
- 24 Art Select Stones Tudor Brick and Glass Collection
- 26 Da Vinci Antique Ceramic
- 30 Da Vinci Classic Collection
- 44 Van Gogh collection
- **54** Renoir collection
- 64 Michelangelo collection
- 72 Knight-Tile collection
- **88** Decorative strips
- 90 Borders
- **92** Standard decorative borders
- **104** Features
- 106 Help and advice
- 108 Website
- 109 Design program
- 110 Range at a glance



### why karndean?

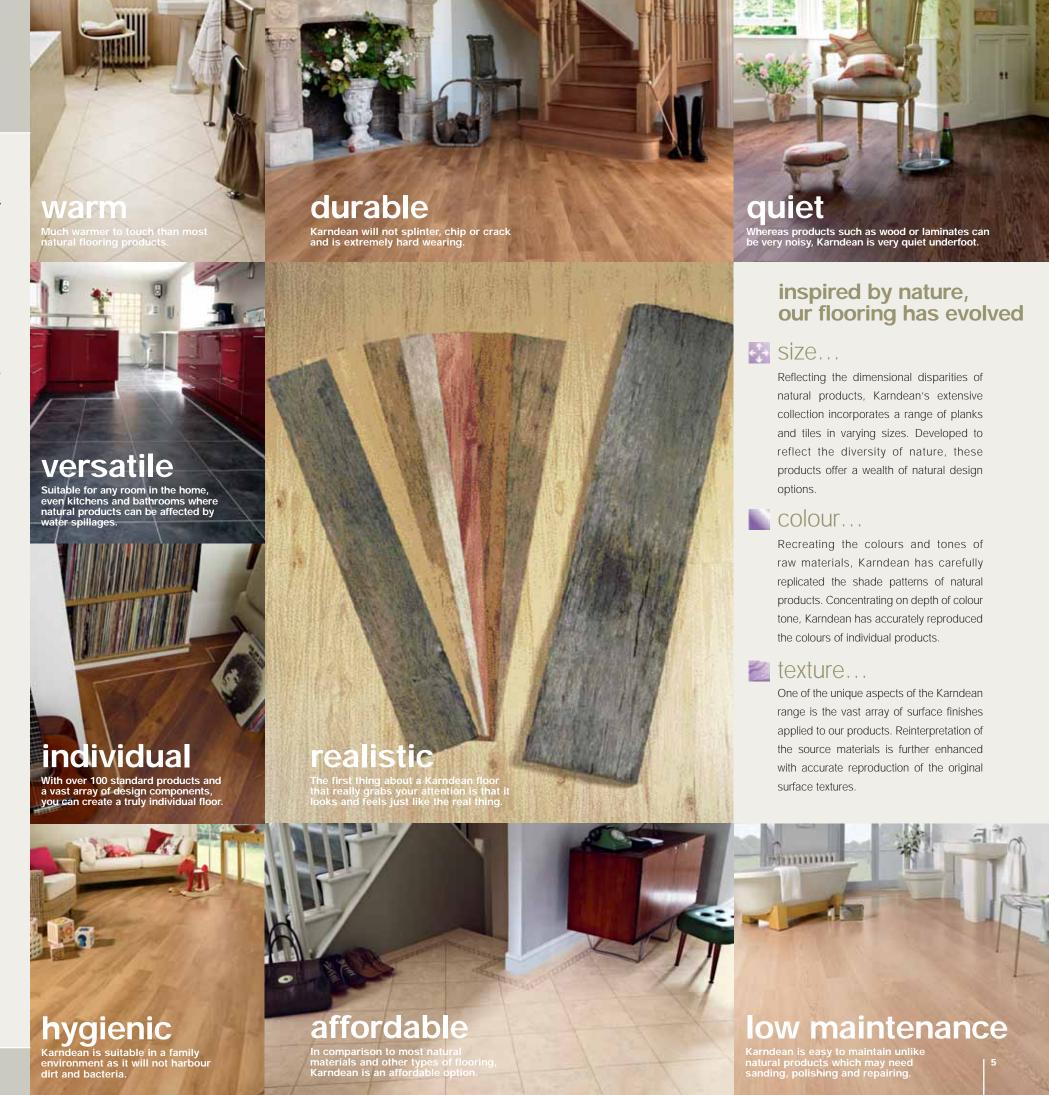
Karndean Flooring is designed to look and feel like natural flooring materials replicating all the beauty with **none of the practical drawbacks**.

Focusing on close attention to detail, Karndean has developed a process by which colours, textures and sizes are reproduced to the highest possible degree of **realism**. And, whilst being virtually indistinguishable from the materials which inspire our designs, Karndean offers significant advantages in terms of **design capability**, **maintenance and cost**.

Made from an exceptionally durable form of customised vinyl, Karndean is suitable for any room in the house.

### karndean's mission statement...

To remain market leader in the growing global usage of affordable design flooring.



### transferable purchase guarantee...

#### Cover it with our free Transferable Purchase Guarantee

Karndean Floors are stylish and hardwearing, hygienic and easy to clean, our beautiful floors will bring you pleasure for many years to come. To ensure it does and in the unlikely event of a defect, our free **Transferable Purchase Guarantee** will give you peace of mind and protect your investment (available in the UK and Channel Islands).

Karndean floors add even more value to your home. As Karndean's guarantee is transferable, should you sell your home the guarantee can be transferred to the buyer for the remaining period of time – adding a little extra saleable benefit to your home.

#### Three simple steps to registering your Karndean Transferable Purchase Guarantee



### details

Your local Karndean Retail Partner will provide Karndean with your details, with your consent when you order your new floor in-store.

### 2 registration

We'll send you a Transferable Purchase Guarantee registration pack shortly after your beautiful new Karndean floor has been installed.

### 3 certificate

Once we've received your online confirmation or a signed registration document, we'll send you a personal Karndean Transferable Purchase Guarantee certificate pack.

#### How long does a Karndean Transferable Purchase Guarantee last?

The length of your Karndean **Transferable Purchase Guarantee** depends on the product range that you purchase from.

Range	Length of Transferable Purchase Guarantee	Range	Length of Transferable Purchase Guarantee	
art select	Art Select Woods Collection 20 year residential guarantee	VanGogh	15 year residential guarantee	
art select	Art Select Stones – Island Limestone Collection 20 year residential guarantee	Renoir	15 year residential guarantee	
art select	Art Select Stones – Tudor Brick and Glass Collection 15 year residential guarantee	Metelangelo	12 year residential guarantee	
DAVINCI	20 year residential guarantee	Knight-Vile	12 year residential guarantee	

### Transferring the guarantee to a new home owner is easy...

When you move home, simply leave the certificate pack for the new home buyer. They can re-register online or fill out the warranty transfer mailer provided in the pack to **transfer the guarantee** into their own name.



For more information visit www.karndean.co.uk

6

### designing your floor...

With such a vast array of products and design possibilities to choose from, we have put together a guide to designing your floor. Your floor can be as simple or as intricate as you like, and by following the steps below, we believe you will be able to create a truly individual floor to match your décor.

noosing a main colour

#### **Tiles**

Choose from the range of colour tones to complement your room's decorative palette; from natural beiges and browns to warm blues and greens. Or a specific type of tile effect such as marble, slate, terracotta, ceramic or mosaic. The most common tile size is 12" x 12", but many are also available at 16" x 16" and 12" x 18".



#### **Woodplanks**

Choose a colour tone to complement your room or a specific type of wood effect such as beech, oak, walnut or pine. Woodplanks are available in a selection of sizes, according to range.



Adding a decorative strip

Once you have chosen your main floor colour, you have the option of adding a decorative strip...


#### **Strip effects for tiles**

We would highly recommend adding a narrow strip to a tile floor to create a natural grouting effect.



#### And woodplanks

Add a strip to a woodplank floor to create an attractive ships decking effect.



#### **Design strips**

Five widths available in a wide palette of colours.

[See page 88 for more details]

#### Metallic strips

Five metallic colours are available in five widths of strip.

[See page 89 for more details]

#### **Feature strips**

Six colours are available in 5mm widths.

[See page 89 for more details]

### Adding a border

If you would like to add a decorative edging to your room, you have the option of including a border. [See pages 90–103 for full details]

#### **Decorative borders**

A range of patterned borders designed specifically to complement your main floor colour.



#### **Keyline borders**

Single pieces of design and metallic strips can be specified in 3mm to 76mm widths along with 5mm Feature strips.



#### **Tramline borders**

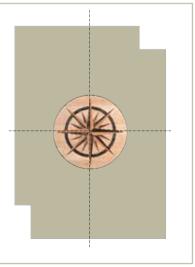
Made up using combinations of design, metallic and feature strip, Tramline border design options are endless.



### Adding a feature

With seven standard designs to choose from, a feature can add a central focal point to your room. Typically measuring 36" in diameter, a feature can be specified using most products from the collection.

[See pages 104 and 105 for full details]



#### Need more advice?

Karndean makes it easy to access a wealth of information.

Find your nearest retailer, order FREE product samples, or make a **general enquiry...** 



#### **PHONE**

Call Consumer Enquiries on 01386 820100



#### **WEB**

WWW Get online at www.karndean.co.uk



#### **EMAIL**

Contact us at info@karndean.co.uk



#### **VISIT**

your local retailer or the Karndean International **Design Showroom** (see page 106 for information)

#### Be creative...

and get help exploring all the possibilities of Karndean with FloorStyle, our exclusive floor design program. FloorStyle is available FREE as a download at www.karndean.co.uk



### focus on kitchens...



### focus on bathrooms...




12 Knight-Tile Stone ST8 Balin Stone with ST3 3mm Design Strip

Van Gogh Woodplank VG5-7 Burnt Ginger | 13

### focus on conservatories...




### focus on hallways...



### focus on easy living...



### focus on bedrooms...





# the ranges

The next section of this brochure provides you with details of the **Karndean collection**.

There are six main ranges of products, each with differing features, attributes and durability, but all of them suitable for any room in the home.

Each of the ranges are divided into tile and woodplank effects and have been grouped by range and type.

Range	<b>art</b>  select	Da Vinci	Van Gogh	Renoír	Michelangelo	Knight-Tile
Guarantee	Product specific	20 years	15 years	15 years	12 years	12 years
Bevelled edge	Yes	Yes	No	No	No	No
Thickness	3mm [2.5mm at bevel]	3mm [2.5mm at bevel]	3mm	2.5mm	2.5mm	2mm
Wear layer	0.7mm	0.7mm	0.5mm	0.5mm	0.5mm	0.3mm
See pages	22–25	26–43	44–53	54–63	64–71	72–87

20 | Van Gogh Woodplank VGW53T Wellington Oak Knight-Tile Woodplank KP91 Victorian Oak



























### woodplank 1219mm x 178mm [48" x 7"]



VGW39T Antique Karri



VGW41T\* Merbau



VGW44T\* Lancewood



\* Please note that as a feature of the design, these products incorporate a high color variation between individual planks.





### woodplank 1219mm x 178mm [48" x 7"]

VGW48T\* Matai

VGW49T Rimu

VGW50T Macrocapra

VGW51T Aged Kauri

\* Please note that as a feature of the design, these products incorporate a high color variation between individual planks.



### woodplank 1219mm x 178mm [48" x 7"]



VGW52T\* Auckland Oak



VGW53T\* Wellington Oak



VGW54T\* Christchurch Oak



VGW70T\* Smoked Oak

\* Please note that as a feature of the design, these products incorporate a high color variation between individual planks.





## woodplank 1219mm x 178mm [48" x 7"]



VGW71T Reclaimed Maple



VGW72T Ghost Wood



VGW74T\* Lamington Cedar



VGW75T\* Tallow Wood



VGW76T Vintage Pine

\* Please note that as a feature of the design, these products incorporate a high color variation between individual planks.















### Woodplank 915mm x 102mm [36" x 4"]



REN113\* Weathered Elm



REN114\* Pecanwood

62



**CW488** Pitch Pine **915mm x 152mm** [36" x 6"]

\* Please note that as a feature of the design, these products incorporate a high colour variation between individual planks.





# Michelangelo Michelangelo





305mm x 305mm [12" x 12"]



MX92 Umbrian Nero



MX93 Neopolitan Brick




MX95 Ancient Onyx



MX97 Venetian Blue



MX98 Adriatic Blue







# Michalangelo Michalangelo

12 year guarantee : residential use

### spanish pebble 305mm x 305mm [12" x 12"]




MS1 Galician Quartz



MS3 Catalonian Granite



MS2 Navarra Chalk



MS4 Santiago Lavastone

To maximise design possibilities, Spanish Pebble Design Strips, borders and features are produced from a smaller scale design than standard tiles. We recommend that design strips or feature strips are laid in conjunction with Michelangelo Spanish Pebble.

305mm x 10mm/30mm/76mm



MS1 Galician Quartz



MS2 Navarra Chalk

MS5 Andalucian Opal

This product is supplied as a standard panel with the inclusion of Keysquares and mini pebble Design Strips.





















# decorative strips...

To complete the desired effect for your floor, add a Decorative Strip. Strips are placed between tiles to create a natural grouting effect or to enhance the design of your floor. Choose from any of these three types of strip...

## Design strips

The most effective type of decorative strip is a Design Strip. A Design Strip has been cut from an actual tile or woodplank. There is a versatile pallet of colours to choose from with varying tones and textures each of which are available in five widths: 3, 5, 10, 30 and 76mm.



RP41 Australian Walnut

Strips available for use with Da Vinci and Da Vinci floors. † Only suitable for use in Tramline Borders

SS6 Cotswold VG6 Lime RP04 Scandinavian Beech RP11 American Oak RP12 Indian Teak RP13 French Chestnut VG5 Burnt Ginger

#### Can't find your desired colour or texture of strip?

The strips shown on this spread are Karndean's standard strips which are available from stock.

Further options of Design Strips are available at a premium price through Karndean's Custom-Made Design Strips Service.

Please speak to your local retailer for more details.

To find your local retailer call 01386 820100 or visit www.karndean.co.uk

Choosing a Design Strip is as easy as 1 2 3...

- 1. Check which strips are compatible with your floor.
- 2. Choose which colour best suits your floor.
- 3. Decide how wide you want your strip (see width chart opposite).



P702 Golden Teak

P802 Mahogany J89 Mercury

MLC08 Atomic

MLC07 Comet 40.00 MS1 Galician Quartz


10 MS2 Navarra Chalk This strip is only available in 10, 30 and 76mm widths

MX93 Neopolitan Brick We recommend only using this strip in 10, 30 and 76mm widths.



## Feature strips

Available in a range of six colours at 5mm wide, Karndean Feature Strips can be used on tile floors to give the effect of a natural grout line. They can also be used to create a very subtle border or ships decking effect to complement woodplanks.



## Metallic strips

Available in five stunning colours, Karndean Metallic Strips give a contemporary feel to any Karndean floor. Offered in a choice of five widths (3, 5, 10, 30 and 76mm), Metallic Strips are particularly effective in 3mm and 5mm widths.







Karndean design components are cut from an overall design, therefore decoration and shade may vary. The random nature of wood and other natural materials, from which our designs are taken, means that significant colour and design variation is normal and indeed enhances the

## borders...

If you want to add personality to your Karndean floor, you might decide to incorporate one of our border options. Borders are available in a wide range of designs so you'll be able to choose one to suit the style of your room.

#### Tramline borders

A simple and affordable way of creating a decorative edging around your room is to include a Tramline border.

Tramline borders are easy to choose and are made up of a combination of Design, Feature and Metallic Strips (see page 88-89) giving you an array of widths and colours to choose from.

#### **Creating a Tramline border**

To create a Tramline border follow the simple steps below:

- 1. Choose a colour of Design, Metallic or Feature Strip which is contrasting to the colour of your main floor.
- 2. Decide on the combination of strip widths. See examples below for inspiration.

#### **Examples of Tramline borders**



3/10/3 (3mm 10mm 3mm)



5/30/5 (5mm 30mm 5mm)



10/30/10 (10mm 30mm 10mm)



3/10/3/30/3/10/3 (3mm 10mm 3mm 30mm 3mm 10mm 3mm)



3/10/3/Full Plank/3/10/3 (3mm 10mm 3mm Full Plank 3mm 10mm 3mm)

#### **Need help with your** design choice?

If you need help choosing the right border for you, try Karndean's fully interactive design program, FloorStyle, built to bring your design ideas to life.

Download it free now at www.karndean.co.uk

floorstyle















## Decorative borders

Add a sense of style and finesse to your floor with the inclusion of a Decorative border. A vast array of Karndean products have a decorative border to choose from, each of which has been carefully selected by the experienced Karndean Design Team to complement your floor.

#### Each border is made up of a background and inset colour:



#### Can't find what you're looking for?

#### **Custom-Made Borders**

At Karndean we know only too well that each floor is individual. If none of the Standard borders shown on the following pages are what you're looking for, why not have a border custom-made for you? Karndean's Custom-Made Border Service\* enables you to choose any of our border patterns, in your choice of colour combinations. Please speak

To find your local retailer call

to your local retailer for more details.

01386 820100 or visit

#### www.karndean.co.uk

\*This service is available at a premium price. Please speak to your retailer for further







The following pages provide you with illustrations of the available standard borders.

As Karndean products mirror the variance in colour and design of natural materials, we recommend that you seek advice from your retailer or use our FloorStyle design program to achieve the best results



## DAVINCI da VINCI

Karndean designers have selected, especially for you, an assortment of standard decorative border options to accompany Da Vinci tiles. These range from subtle light tones to distinct colour contrasts, in a selection of stylish designs.

#### Can't find what you're looking for?

#### **Tramline Borders**

You also have the option of choosing a Tramline Border with the use of Design, Metallic and/or Feature Strips. See page 90 for details.

#### **Custom-Made Borders**

At Karndean we know only too well that each floor is individual. If none of the standard borders shown are what you're looking for, why not have a border custommade for you? Karndean's **Custom-Made Border Service\*** enables you to choose any of our border patterns, in your choice of colour combinations. Please speak to your local retailer for more details.

To find your local retailer call **01386 820100** or visit **www.karndean.co.uk** 

\*This service is available at a premium price. Please speak to your retailer for further information.



If you need help choosing the right border for you, try Karndean's fully interactive design program, FloorStyle, built to bring your design ideas to life.

Download it free now at www.karndean.co.uk

# Available borders Inca – CK21 | CK22 | CK24 | CK25 | CK26 | SS6 Cube – CK22





















## Da VINCI

Karndean designers have selected, especially for you, an assortment of standard decorative border options to accompany Da Vinci tiles. These range from subtle light tones to distinct colour contrasts, in a selection of stylish designs.

#### Can't find what you're looking for?

#### **Tramline Borders**

You also have the option of choosing a Tramline Border with the use of Design, Metallic and/or Feature Strips. See page 90 for details.

#### **Custom-Made Borders**

At Karndean we know only too well that each floor is individual. If none of the standard borders shown are what you're looking for, why not have a border custommade for you? Karndean's Custom-Made Border Service\* enables you to choose any of our border patterns, in your choice of colour combinations. Please speak to your local retailer for more details.

To find your local retailer call 01386 820100 or visit www.karndean.co.uk

\*This service is available at a premium price. Please speak to your retailer for further information.



If you need help choosing the right border for you, try Karndean's fully interactive design program, FloorStyle, built to bring your design ideas to life.

Download it free now at www.karndean.co.uk

#### LST05 Santi Limestone



#### LST01 Limestone



SS6 Cotswold




TV72 Natural



RP11 American Oak




RP12 Indian Teak




RP41 Australian Walnut




#### RP51 English Elm



#### RP61 Canadian Maple




RP73 Kenyan Tigerwood



RP75 Swedish Birch







## Van Gogh Van gogh

Karndean designers have selected, especially for you, an assortment of standard decorative border options to accompany Van Gogh Barnwood. These range from subtle light tones to distinct colour contrasts, in a selection of stylish designs.

#### VG5-7 Burnt Ginger



#### VG6-7 Lime



#### Can't find what you're looking for?

#### **Tramline Borders**

You also have the option of choosing a Tramline Border with the use of Design, Metallic and/or Feature Strips. See page 90 for details.

#### **Custom-Made Borders**

At Karndean we know only too well that each floor is individual. If none of the standard borders shown are what you're looking for, why not have a border custommade for you? Karndean's Custom-Made Border Service\* enables you to choose any of our border patterns, in your choice of colour combinations. Please speak to your local retailer for more details.

To find your local retailer call 01386 820100 or visit www.karndean.co.uk

\*This service is available at a premium price. Please speak to your retailer for further information.

# floorstyle

If you need help choosing the right border for you, try Karndean's fully interactive design program, FloorStyle, built to bring your design ideas to life.

Download it free now at www.karndean.co.uk



## Renoir renoir

Karndean designers have selected, especially for you, an assortment of standard decorative border options to accompany Renoir tiles and woodplanks. These range from subtle light tones to distinct colour contrasts, in a selection of stylish designs.

#### J83 Bronze



#### J84 Copper



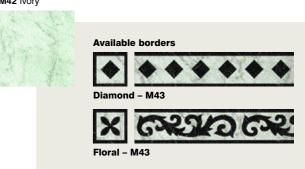
#### J86 Gold



#### J89 Mercury



#### M42 Ivory



#### REN32 Nevada



#### REN33 Montana



#### REN34 Utah



#### TT34 Sandstone





Retro - J89



Karndean designers have selected, especially for you, an assortment of standard decorative border options to accompany Renoir tiles and woodplanks. These range from subtle light tones to distinct colour contrasts, in a selection of stylish designs.

#### Can't find what you're looking for?

#### **Tramline Borders**

You also have the option of choosing a Tramline Border with the use of Design, Metallic and/or Feature Strips. See page 90 for details.

#### **Custom-Made Borders**

At Karndean we know only too well that each floor is individual. If none of the standard borders shown are what you're looking for, why not have a border custommade for you? Karndean's Custom-Made Border Service\* enables you to choose any of our border patterns, in your choice of colour combinations. Please speak to your local retailer for more details.

To find your local retailer call 01386 820100 or visit www.karndean.co.uk

\*This service is available at a premium price. Please speak to your retailer for further information.

# floorstyle

If you need help choosing the right border for you, try Karndean's fully interactive design program, FloorStyle, built to bring your design ideas to life.

Download it free now at www.karndean.co.uk

#### P504 Beechwood



#### P702 Golden Teak



#### P707 Honey Beech





# Michelangelo michelangelo

Karndean designers have selected, especially for you, an assortment of standard decorative border options to accompany Michelangelo tiles. These range from subtle light tones to distinct colour contrasts, in a selection of stylish designs.

#### MLC07 Comet



#### MLC08 Atomic



#### MX92 Umbrian Nero



#### MX93 Neopolitan Brick



#### MX95 Ancient Onyx





#### MX97 Venetian Blue





MX98 Adriatic Blue



#### Available borders







# knight-tile

Karndean designers have selected, especially for you, an assortment of standard decorative border options to accompany Knight-Tile tiles. These range from subtle light tones to distinct colour contrasts, in a selection of stylish designs.

#### Can't find what you're looking for?

#### **Tramline Borders**

You also have the option of choosing a Tramline Border with the use of Design, Metallic and/or Feature Strips. See page 90 for details.

#### **Custom-Made Borders**

At Karndean we know only too well that each floor is individual. If none of the standard borders shown are what you're looking for, why not have a border custommade for you? Karndean's **Custom-Made Border Service\*** enables you to choose any of our border patterns, in your choice of colour combinations. Please speak to your local retailer for more details.

To find your local retailer call **01386 820100** or visit **www.karndean.co.uk** 

\*This service is available at a premium price. Please speak to your retailer for further information.

# floorstyle

If you need help choosing the right border for you, try Karndean's fully interactive design program, FloorStyle, built to bring your design ideas to life.

Download it free now at www.karndean.co.uk

#### CM1 Sahara



#### ST1 Sandstone



#### ST3 Aurora



#### ST4 Medina



#### ST5 Soapstone



#### ST9 Linton Stone



#### ST10 Damas Stone




#### TC48 Fired Clay



#### T84 Copper



#### T86 Dolomite



#### T87 Calcite



#### T88 Onyx



#### T90 Carrara



#### T100 Orkney



#### T101 Jura



#### T102 Ramsey



100 | 10



# knight-tile

Karndean designers have selected, especially for you, an assortment of standard decorative border options to accompany Knight-Tile woodplanks. These range from subtle light tones to distinct colour contrasts, in a selection of stylish designs.

#### Can't find what you're looking for?

#### **Tramline Borders**

You also have the option of choosing a Tramline Border with the use of Design, Metallic and/or Feature Strips. See page 90 for details.

#### **Custom-Made Borders**

At Karndean we know only too well that each floor is individual. If none of the standard borders shown are what you're looking for, why not have a border custommade for you? Karndean's **Custom-Made Border Service\*** enables you to choose any of our border patterns, in your choice of colour combinations. Please speak to your local retailer for more details.

To find your local retailer call **01386 820100** or visit **www.karndean.co.uk** 


\*This service is available at a premium price. Please speak to your retailer for further information.



If you need help choosing the right border for you, try Karndean's fully interactive design program, FloorStyle, built to bring your design ideas to life.

Download it free now at www.karndean.co.uk





#### KP35 Cedar



#### KP36 Walnut



#### KP37 Elm



#### KP38 Tudor Oak



#### KP39 Warm Oak



#### KP40 American Oak




#### KP55 Pear



#### KP68 Shannon Oak



#### KP70 Bray Oak



#### KP107 Sienna



102 |

# features...

A feature is the perfect way to add a centre piece to your floor. Available in seven different designs, as with our borders, these are custom made and available in most colours. The standard size of a feature is 3ft diameter and can be scaled up or down upon request.

Features are made up of background and inset products in the same way as our borders. Again, for the most harmonious results, we recommend the background colour matches that of your main floor.



















FloorStyle, is Karndean's exclusive design program. It gives you the chance to try out designs and colours on your PC.



Download it free now at

www.karndean.co.uk

Kamdean Design Components are cut from an overall design, therefore decoration and shade may vary. The random nature of wood and other natural materials, from which our designs are taken, means that significant colour and design variation is normal and indeed enhances the natural look of the design components.

cleaning and maintenance...

Having problems deciding which design to choose?



Chosen
your floor
design but
would like
to see it in a
larger area?



Like some expert advice about creating a Karndean floor?



Curious as
to what a
Karndean
floor actually
looks and
feels like?



# Karndean Design Flooring has all the answers!

## **Visit the Karndean Design Showroom**

Situated at our headquarters in the Vale of Evesham, our Design Showroom has welcomed thousands of visitors in search of floor design inspiration since opening its doors in 2003. Providing the UK's most exciting and comprehensive display of Karndean Flooring, spectacularly presented in over 500m<sup>2</sup> of space.

People visit us from all over the country, so why not come and experience it for yourself? Simply pop in or call to book an appointment and one of our expert advisers can have some inspirational design ideas ready for your arrival.

#### Call the Showroom on 01386 820181.



At the showroom, you can...

- Get free help and expert advice
- Browse the extensive gallery area
- Experience the texture, colour and scale of real products
- Discuss ideas over a cup of coffee
- **Experiment with real products**
- Try FloorStyle, our computerbased design program

## Opening Times

Monday – Saturday 9.00am – 5.00pm

Sunday

10.00am - 4.00pm

Please visit www.karndean.co.uk for Bank Holiday opening hours, more Showroom information, full directions and printable maps.



A beautiful, impressive Showroom which has great facilities for visitors and the staff were extremely courteous... a very useful visit over all.

Dr Patel. Coventry

Your Showroom in Evesham is a brilliant customer option. It allows a super view of the product and the staff are extremely helpful. Even more importantly when fitted, the floors are a real asset to any home!

Mr & Mrs Carmichael, Nottingham

### **Local Independent Retail Partners**

Our Independent Retail Partners are carefully selected for their expertise. They can offer the highest quality design floor service to help create a fabulous, unique effect in any home. And we're proud to have them as part of the Karndean family.

#### Your retailer will provide:

- Advice on design choice
- Comprehensive displays and product stands
- Samples to take home
- Measure and quote service
- Pre-installation advice
- Professional fitting service

On your doorstep: Why not find your nearest retailer now. Call our Consumer Enquiries Team on 01386 820100 or visit our website www.karndean.co.uk

#### Who says beauty is only skin deep?

We have a philosophy here at Karndean: 'Simply Beautiful Floors'. This means that not only will our floors look simply beautiful in your home, but you will also find them beautifully simple to care for. It is all thanks to our unique surface protection system – K-Guard+.

The K-Guard+ system is a core part of all our products. This system uses PU technology to work as a barrier against the punishment of daily life... protecting against scuff marks, stains and fine scratches, so your floors stay looking as good as they did when they were first installed.

Unlike many types of flooring, with the K-Guard+ system you won't need to apply any additional surface treatment to your new floor.

During the life of your floor you may wish to rejuvenate it from time to time, and you can do so easily using Karndean 'Refresh' Floor Protector.



In keeping with our commitment to the environment, all Karndean floor care solutions are environmentally friendly,

and all surfactants used are 100% biodegradable.

For further details, visit www.karndean.co.uk, speak to your Karndean retailer or call the Consumer Enquiries Line on 01386 820100.



**Note:** Although we recommend the continued use of our threestage floor care system, to qualify for our product guarantee it is essential that the routine cleaner is used.

106 |

# design program...

Karndean

Log on to the new fully interactive and inspirational website and you can sign up for our e-newsletter to find out about our new products and news first. Find all the information you need to progress through your Karndean flooring journey at: www.karndean.co.uk

## Find your nearest retailer

— We'll automatically search our extensive list of retailers to pinpoint the nearest one to you. It only takes a matter of seconds and we can even email you the information.



**Order samples or request a brochure** — You can request free samples or brochures from the comfort of your own home and we'll deliver your order directly to your door.





**Gallery** — Get inspired within the Gallery, where you can view our beautiful lifestyle photography - images that can help you get inspired to recreate the look







program, built to bring your design ideas to life. Design and create your own highly individual floor based on our vast array of colours, textures and

design components.

Starting with a blank canvas, it's simple to experiment with floor layouts, tones and textures to complement your room's existing colour scheme, adding and changing borders, features and decorative strips as you like.

Maybe it's inspiration you need? FloorStyle provides dozens of examples upon which to base your design.

Log on to www.karndean.co.uk download and install the program to create 'simply beautiful floors' of your own.

DE BE DE DON'S



in your own home.

Customer Testimonials

This Court Court

